

## PATENTED MODEL ES ROTARY VALVE

Now Available App Score App Calculator App

WWW.YOUNGINDS.COM

## STANDARD FEATURES:

 End seal design available for differential pressures up to 75 PSIG

- Standard design/operating temperature up to 250 F
- Seal Ring eliminates Axial gas leakage

 Seal ring available as packing or polymer material

 Pneumatic cylinder-controlled pressure regulation to the seal ring

 Single point compressed air inlet for air cylinder operation

 Patented End Seal features available for Model HC, Model LH and Model SE Rotary Valves



ENGINEERED TO INCREASE PRODUCTIVITY. BUILT TO LAST.

Young Industries manufactures the Model LH (Low Headroom), Model HC (High Capacity) and Model SE (Side Entry) Rotary Valves with the available option of providing our Patented End Seal features. The End Seal features are selected for those applications where gas leakage from valve inlet to discharge must be as low as possible due to process conditions.

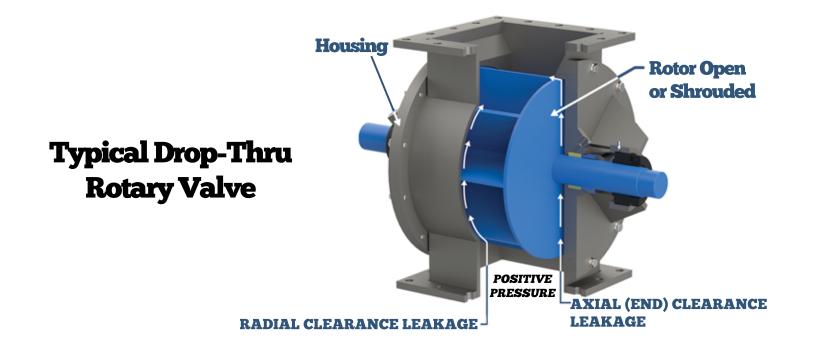
#### **ROTARY VALVE DIFFERENTIAL** PRESSURE LEAKAGE

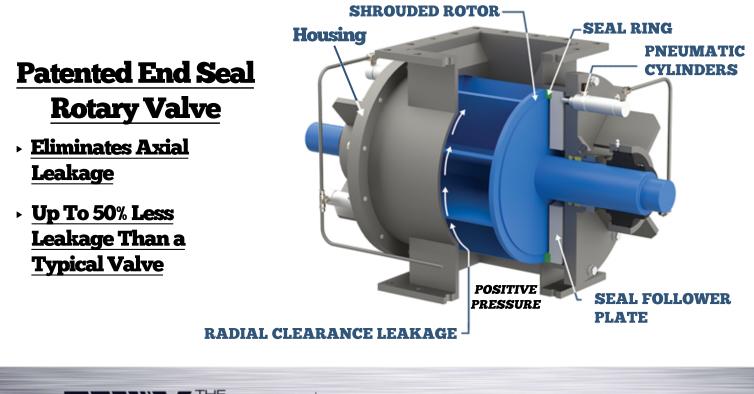
The rotor in the rotary valve housing rotates at a pre-determined speed (RPM). The rotor is fit into the housing to have close machined clearances from valve body to rotor tips and ends. As the rotor rotates, volumetric leakage equal to the rotor pocket volume is transmitted from the higher-pressure zone to the lower pressure zone. This is referred to as volumetric gas leakage. The volumetric gas leakage is a low percentage of the overall gas leakage.

In addition to the volumetric leakage the higher-pressure gas will leak around the radial and axial clearances between the rotor and valve body. This is referred to as clearance leakage. Most of the gas leakage in a Rotary Valve is clearance leakage. Increasing the number of rotor blades and reducing the machined clearances will minimize the differential pressure gas leakage,but will not eliminate it.

# MODEL ES ROTARY VALVE

### WHAT IS DIFFERENTIAL PRESSURE LEAKAGE?







# **MODEL ES ROTARY VALVE**

## END SEAL ROTARY VALVE ADVANTAGE

Young Industries End Seal features eliminate the axial leakage around the ends of the rotor, effectively reducing the leakage from a conventional rotary valve up to 50%. The End Seal design utilizes a shrouded type rotor. A seal ring is fit tightly to the rotary valve bore and positioned against the rotor shroud. Pneumatic cylinders exert pressure to a seal follower plate that in turn places constant/even pressure against the seal ring. The seal ring closes the clearance gap around the end of the rotor effectively eliminating the axial leakage. Both ends of the valve are fitted with the End Seal features.

The End Seal features are available for Rotary Valves size 4" through 36" and of all types of materials of construction. The type of seal ring is selected based on the application and can be supplied as a packing or polymer ring. The pneumatic cylinders are all pressurized by a common compressed air line that is regulated by a single pressure regulator resulting in uniform constant pressure to the packing seal.

For applications where the lowest gas leakage is needed, the Patented End Seal features are available for Young Industries Rotary Valves.



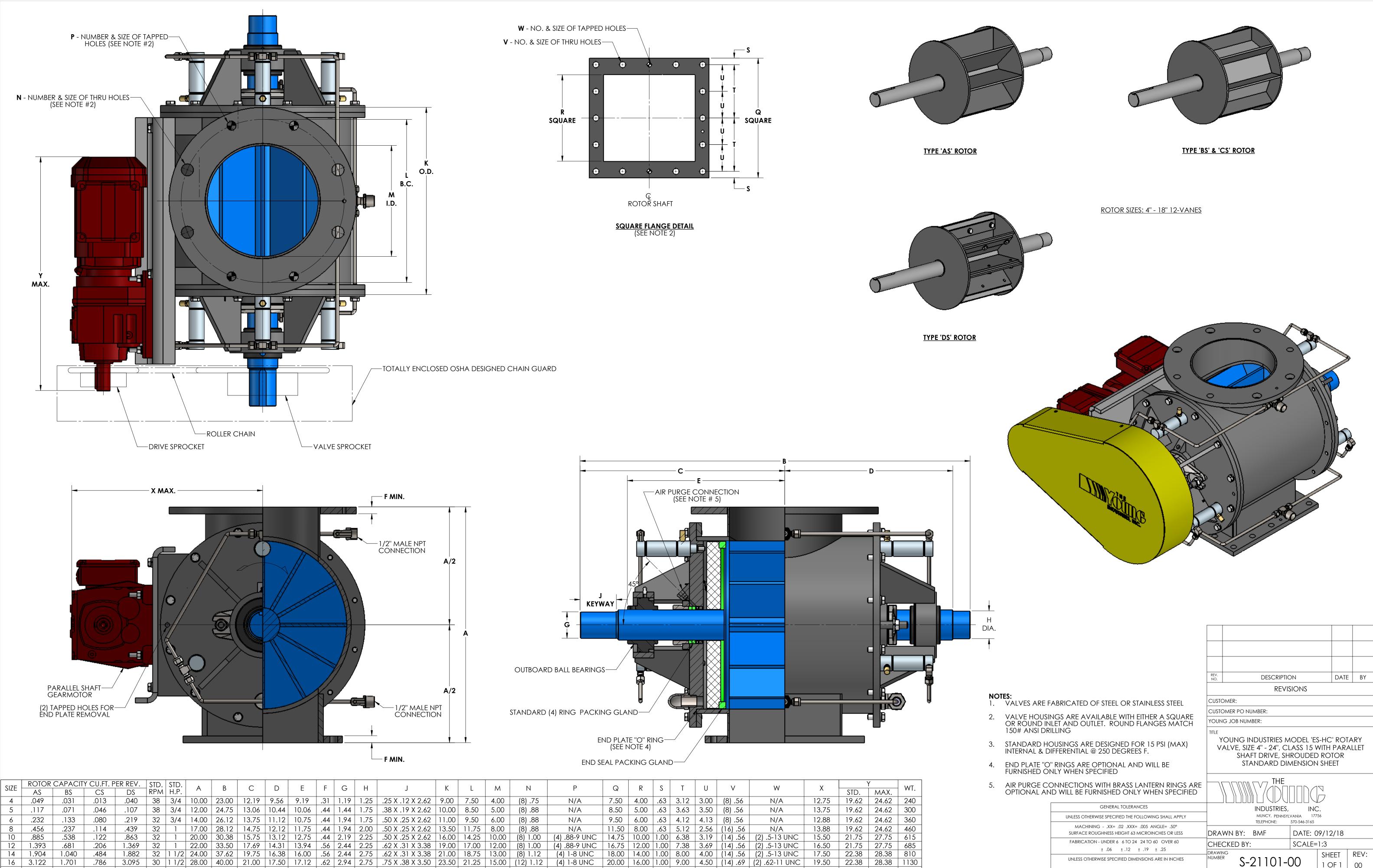
6" - Model HC End Seal Rotary Valve for 60 PSIG differential pressure



30"x60" Model HC Rotary Valve with Steam Jacket and End Seals for 10 PSIG differential pressure



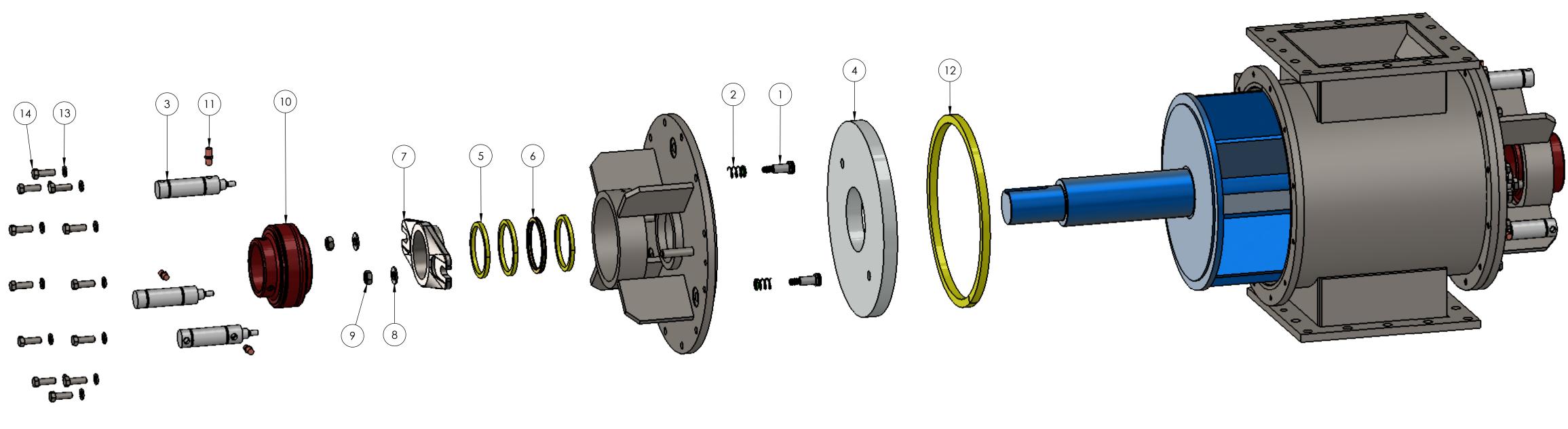
16 PAINTER STREET, MUNCY, PA 17756 (800) 546-3165 | WWW.YOUNGINDS.COM

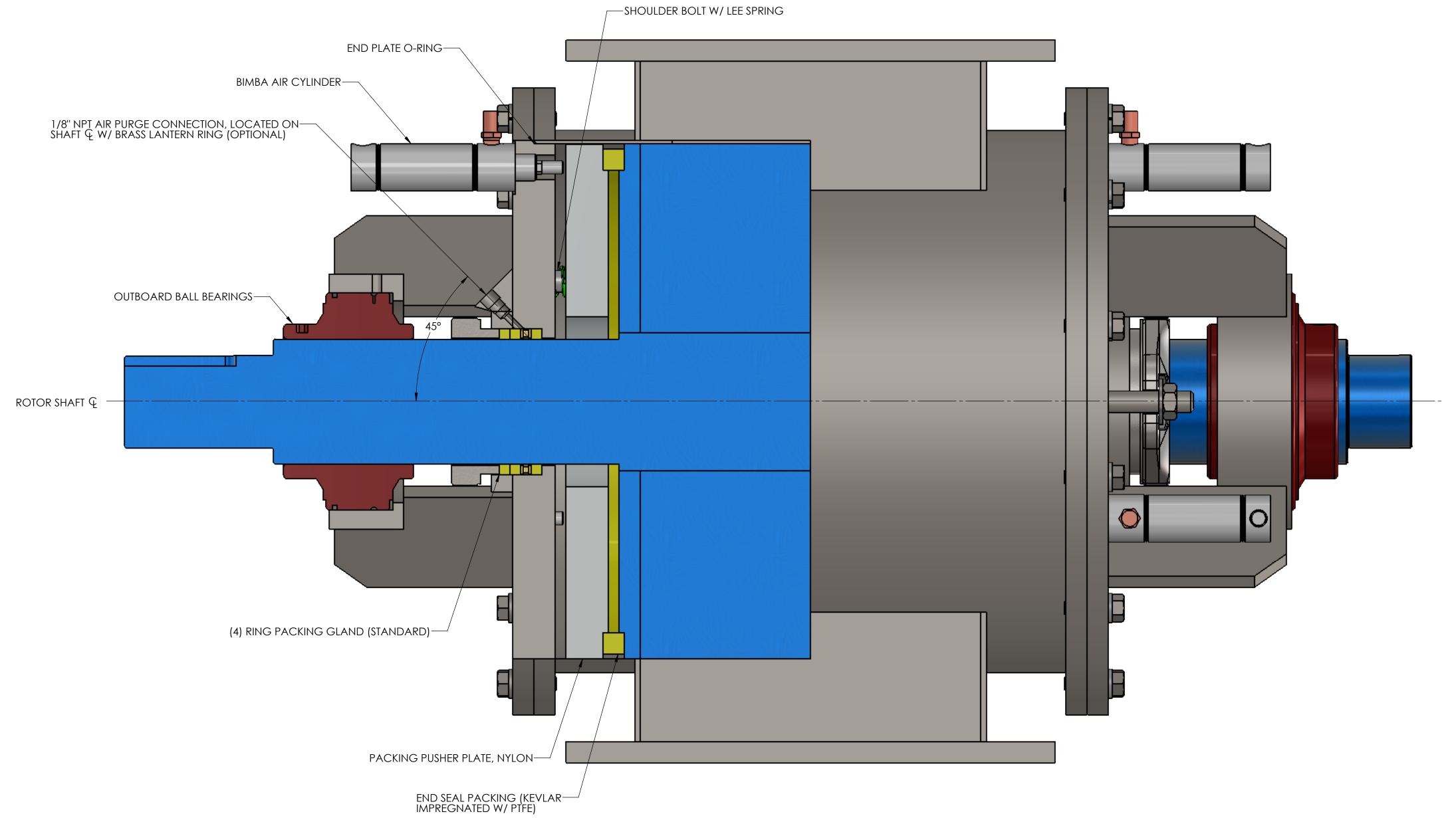


18 4.228 2.278 1.035 4.200 28 2 30.00 42.00 22.00 18.50 18.12 .62 2.94 3.25 .75 X .38 X 3.50 25.00 22.75 17.00 (12) 1.25 (4) 1.12-7 UNC 22.00 18.00 1.00 10.00 5.00 (14) .69 (2) .62-11 UNC 20.62 23.25 29.25 1350


S ARE F	ABRICATED OF STEEL OR STAINLESS STEEL	CUSTOMER:
		CUSTOMER PO NUM
	NGS ARE AVAILABLE WITH EITHER A SQUARE LET AND OUTLET. ROUND FLANGES MATCH	YOUNG JOB NUMBE
ansi dri	LLING	TITLE
	DUSINGS ARE DESIGNED FOR 15 PSI (MAX)	YOUNG IND VALVE, SIZE 4
IAL & DI	FFERENTIAL @ 250 DEGREES F.	SHAFT
	' RINGS ARE OPTIONAL AND WILL BE	STAN
HED OF	NLY WHEN SPECIFIED	
	DNNECTIONS WITH BRASS LANTERN RINGS ARE	
INAL AIN	d will be furnished only when specified	
-	GENERAL TOLERANCES	11
-	UNLESS OTHERWISE SPECIFIED THE FOLLOWING SHALL APPLY	<i>۸</i> TI
	MACHININGXX= .02 .XXX= .005 ANGLE= .50° SURFACE ROUGHNESS HEIGHT 63 MICROINCHES OR LESS	DRAWN BY: B
-	FABRICATION - UNDER 6 6 TO 24 24 TO 60 OVER 60	CHECKED BY:
	± .06 ± .12 ± .19 ± .25	

	REV. NO.	DESCRIPTIC	ЭN		DATE	BY
		REVIS	sions			
	CUSTO	DMER:				
	CUSTO	DMER PO NUMBER:				
	YOUN	G JOB NUMBER:				
		OUNG INDUSTRIES M ALVE, SIZE 4" - 24", CL SHAFT DRIVE, SH STANDARD DIM	ASS 15 V ROUDED	VITH RO1	PAR/ OR	
E		THE		7 D		
		INDUSTRIES, MUNCY, PENNSYL				
		TELEPHONE:	570-546-3165			
	DRA	WN BY: BMF	DATE: C	9/12	/18	
	CHE	CKED BY:	SCALE=	1:3		
	DRAWII NUMBE		00	She 1 O	· - ·	REV:
		0 - 1 0 1 0				00





ITEM NO.	DESCRIPTION	QTY.
1	SHOULDER BOLT, 3/8"	4
2	SPRING, LEE SPRING	4
3	AIR CYLINDER	6
4	PUSHER PLATE	2
5	RING, PACKING	6
6	R.V. LANTERN RING	2
7	PACKING FOLLOWER	2
8	WASHERS, FLAT, 1/2"	4
9	nuts, hex, jam, 1/2"-13unc	4
10	BEARING	2
11	MUFFLER, QUIETAIRE,	6
12	END SEAL PACKING	2
13	WASHERS, LOCK, 3/8 "	25
14	BOLTS, HEX HEAD, 3/8"-16UNC	25



					_
		NO. DE	ESCRIPTION	DATE	BY
			REVISIONS		
		CUSTOMER: **			
		CUSTOMER PO NUMBER:	• **		
		YOUNG JOB NUMBER: **	*		
		TOUNG JOB NUMBER.			
		TITLE YOUNG INDUST			SEAL
[	GENERAL TOLERANCES				SEAL
	GENERAL TOLERANCES UNLESS OTHERWISE SPECIFIED THE FOLLOWING SHALL APPLY			E 1 IC. 7756	SEAL
			THE THE USTRIES, IN CY, PENNSYLVANIA I HONE: 570-546-3165	E 1 IC. 7756	
	UNLESS OTHERWISE SPECIFIED THE FOLLOWING SHALL APPLY MACHININGXX= .02 .XXX= .005 ANGLE= .50° SURFACE ROUGHNESS HEIGHT 63 MICROINCHES OR LESS FABRICATION - UNDER 6 6 TO 24 24 TO 60 OVER 60	TITLE YOUNG INDUST F INDU MUNC TELEPH DRAWN BY: BMF CHECKED BY:	THE THE USTRIES, IN CY, PENNSYLVANIA I HONE: 570-546-3165	E IC. 7756 5 DRAWN:5/1	
	UNLESS OTHERWISE SPECIFIED THE FOLLOWING SHALL APPLY MACHININGXX= .02 .XXX= .005 ANGLE= .50° SURFACE ROUGHNESS HEIGHT 63 MICROINCHES OR LESS	TITLE YOUNG INDUST F INDU MUNC TELEPH DRAWN BY: BMF CHECKED BY: DRAWING	THE THE USTRIES, IN CY, PENNSYLVANIA 1 HONE: 570-546-3165	E IC. 7756 5 DRAWN:5/1	